

# **State of Housing in Loudoun** Loudoun Chamber December 11, 2020

Lisa Sturtevant, PhD Chief Economist, Virginia REALTORS®



#### Key Trends & Outlook Factors Affecting Virginia's Housing Market



"K-shaped" recovery is benefitting some over others; homeowners better positioned currently



Interest rates will stay low, making purchase and refinancing attractive



Home sales activity rebounded strongly but inventory remains a constraint



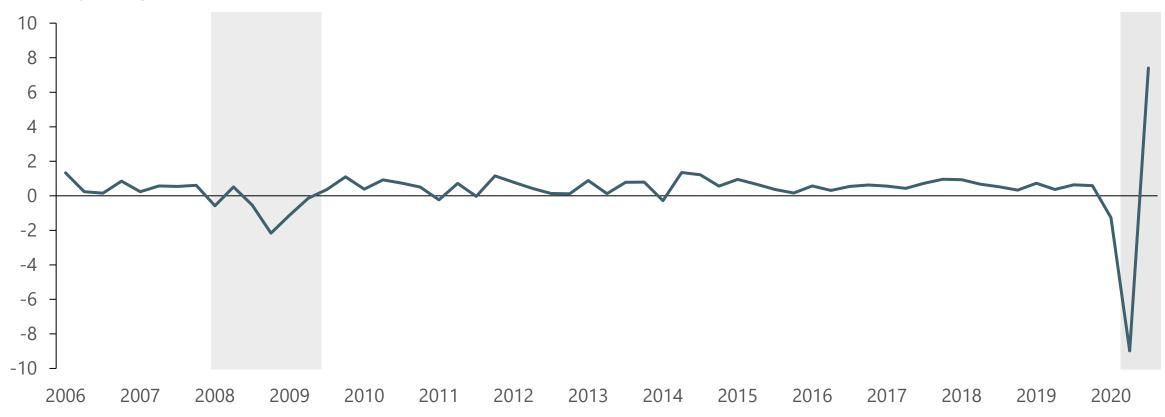
Longer-term shift in housing preferences expected at the margins

## **Economic Trends**



#### U.S. Real GDP Growth Between July and September, GDP grew by 7.4%

**Quarterly Change (%)** 

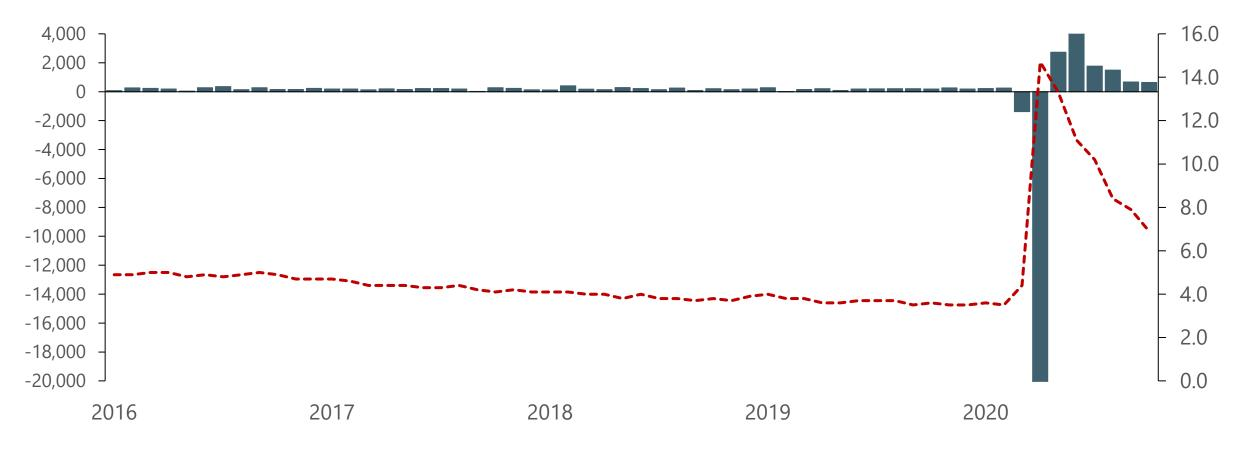




#### U.S. Employment - Up for 6 Consecutive Months Pace of job growth has slowed; unemployment rate hit 6.9% in October

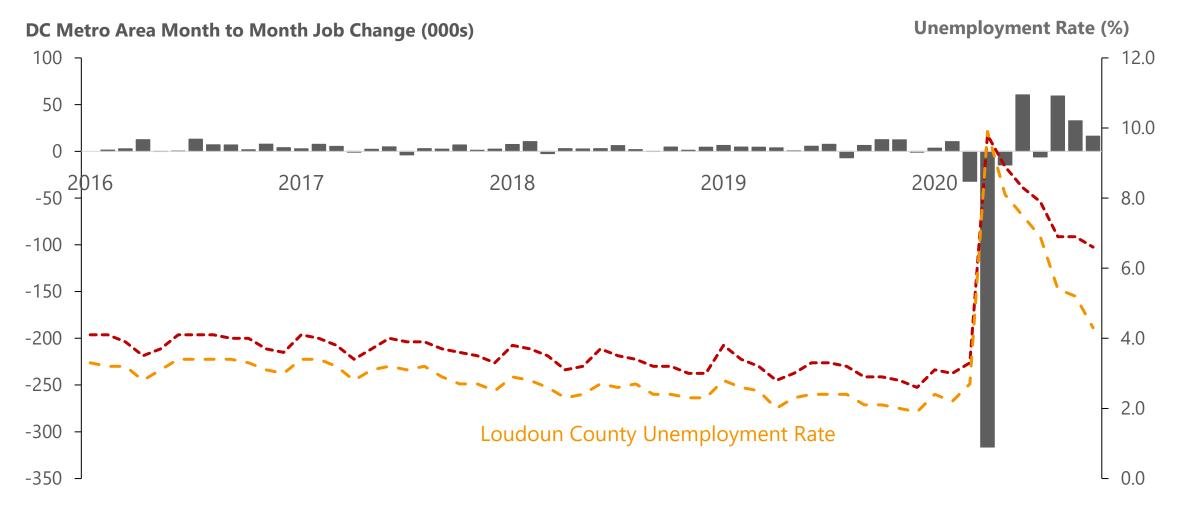
Month to Month Job Change (000s)

**Unemployment Rate (%)** 



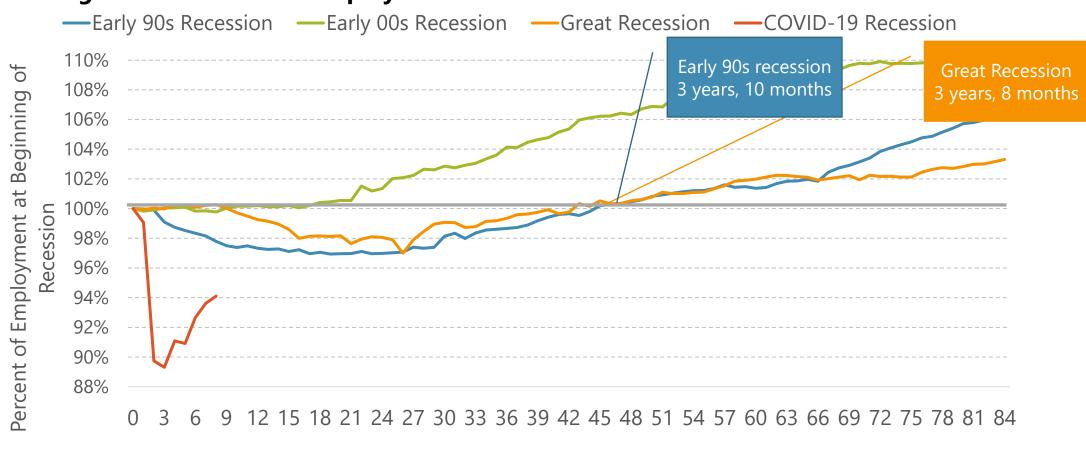


#### DC Metro Area Employment Unemployment rate was 5.6% in October; 4.3% in Loudoun County





# The Washington DC Region is At 94% of Pre-recession Job Totals



#### Washington DC Metro Area Employment

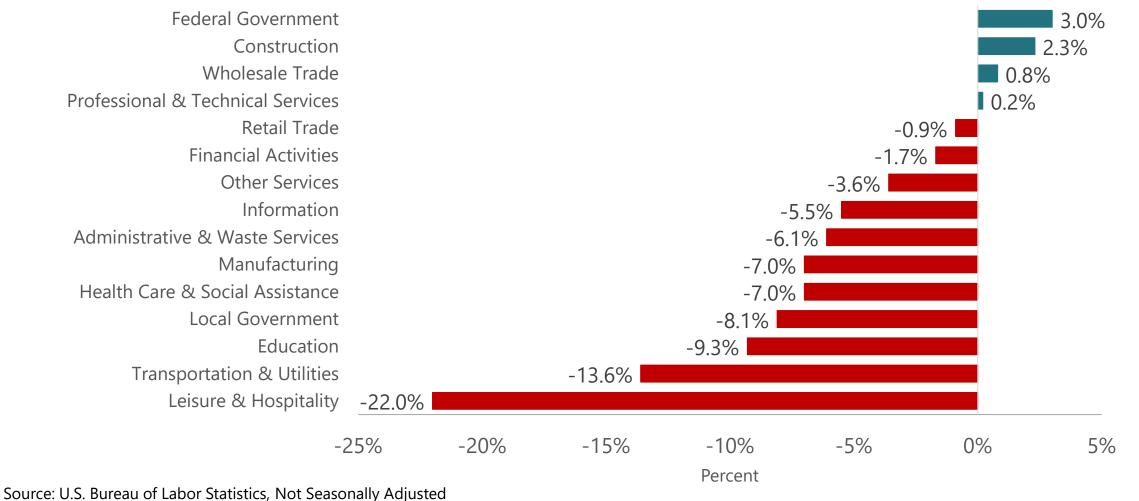
Months from the Beginning of the Recession



7

#### Employment Remains Below Pre-Recession Levels Across Most Sectors

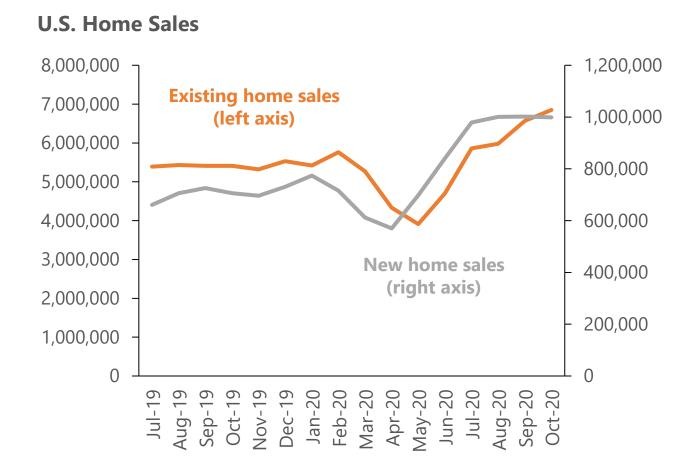
#### Job Change February to October, DC Metro



## Housing Market Trends



#### Why Has the Housing Market Been So Resilient? V-shaped recovery in the housing market



Job losses have been concentrated in a few sectors where workers are mostly renters.

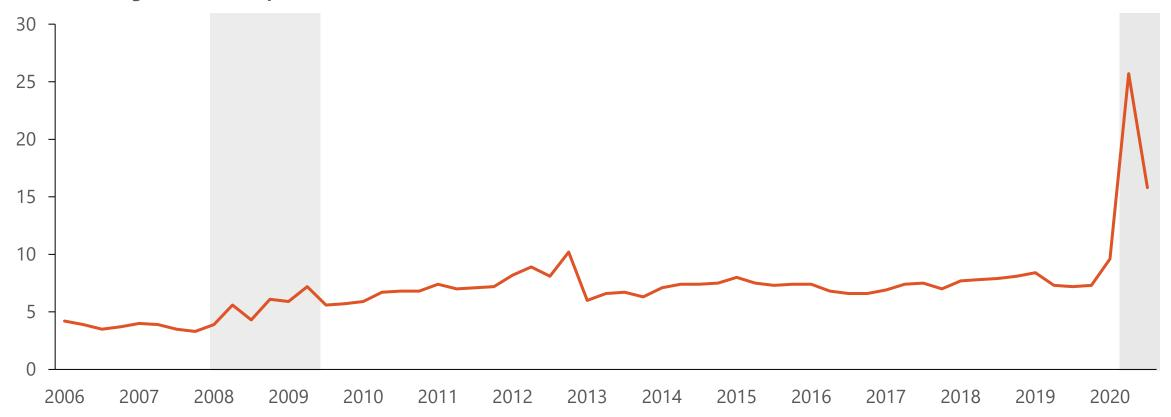
Mortgage rates have been at historically low levels.

Pre-COVID housing demand was strong – and will continue to be.



#### Personal Savings Rate Spiked to 26% in Q2, down slightly to 16% in Q3 but still high

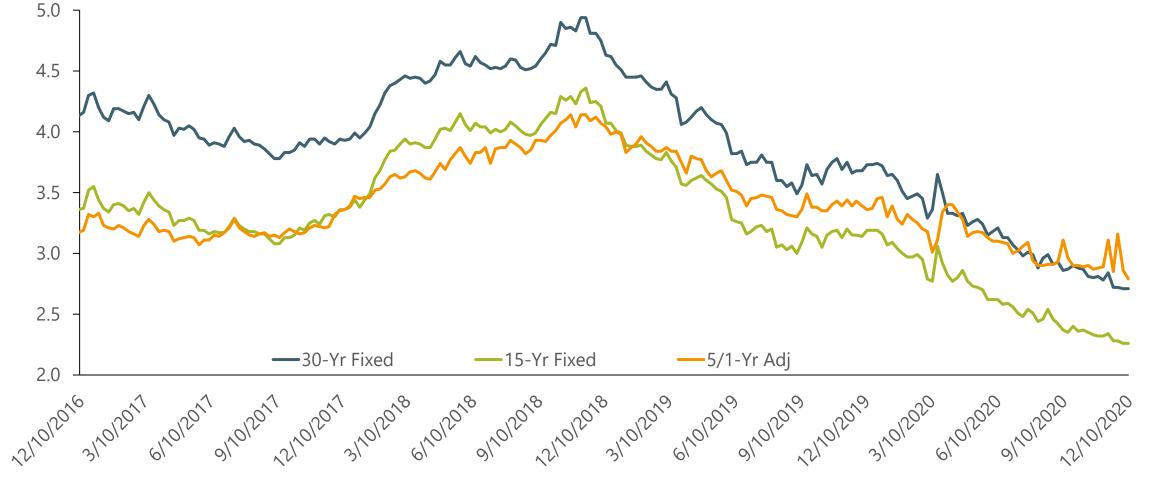
**Personal Savings as a % of Disposable Income** 



#### Mortgage Rates Avg. 30-year fixed rate mortgage rate below 3% for 20 consecutive weeks



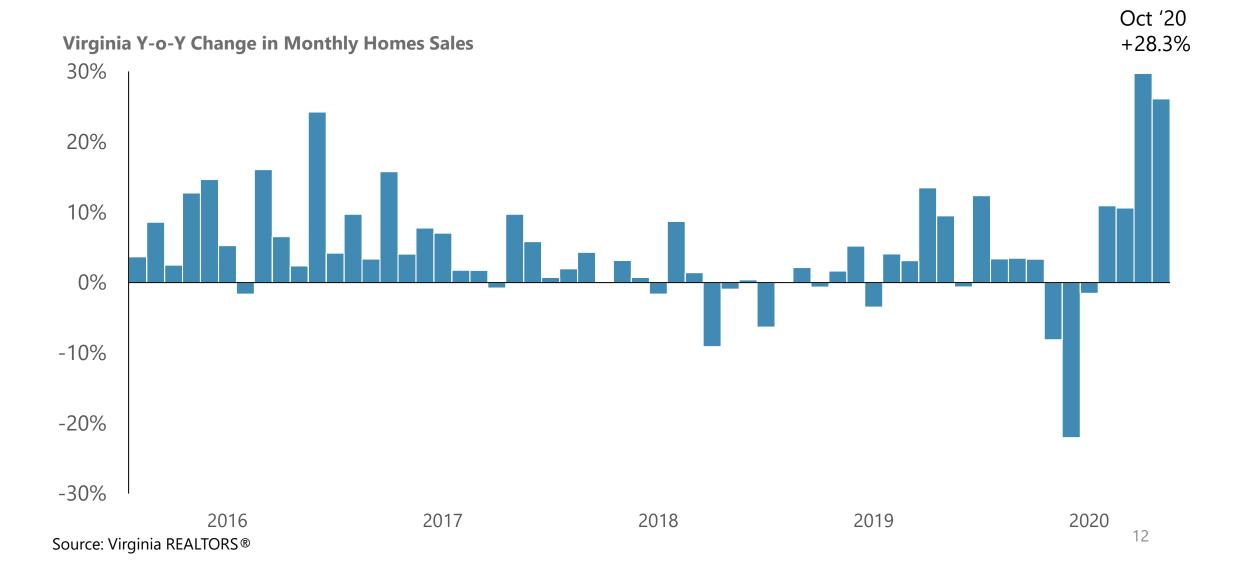
Weekly Mortgage Interest Rates (%), Not Seasonally Adjusted



Source: Freddie Mac



#### Virginia Home Sales





Oct '20

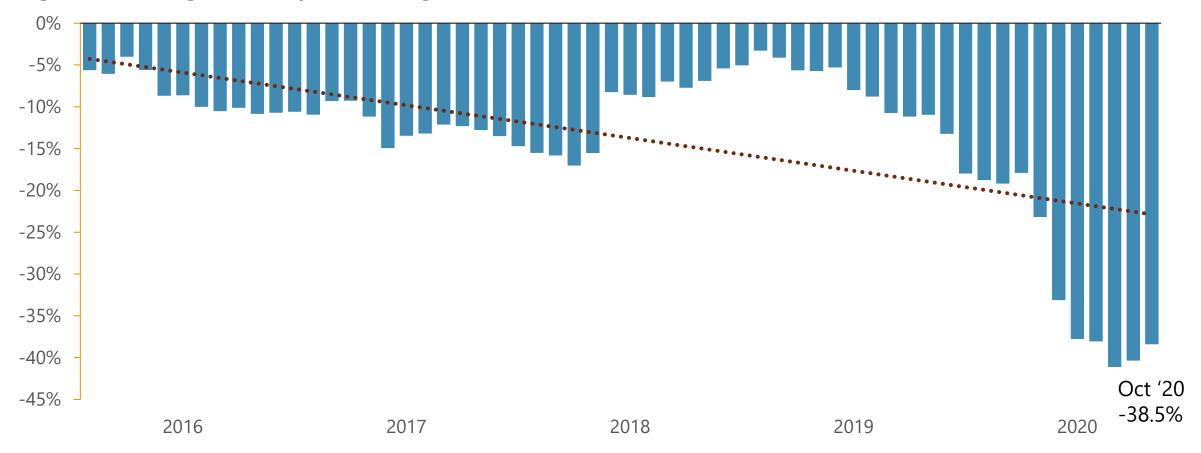
#### Loudoun County Home Sales

+33.9% Loudoun County Y-o-Y Change in Monthly Homes Sales 30% 20% 10% 0% -10% -20% -30% -40% 2016 2017 2018 2019 2020



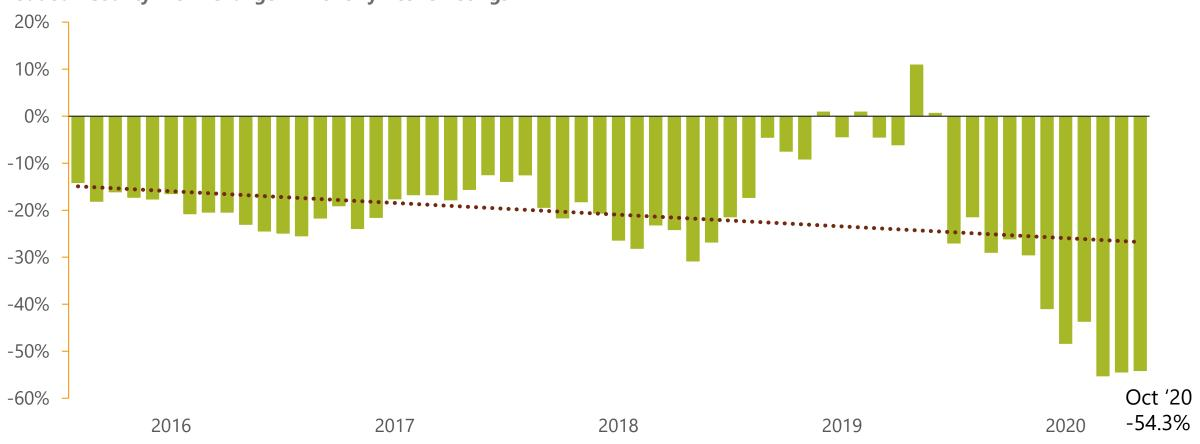
#### Virginia For-Sale Inventory Supply is a major constraint

Virginia Y-o-Y Change in Monthly Active Listings





#### Loudoun County For-Sale Inventory

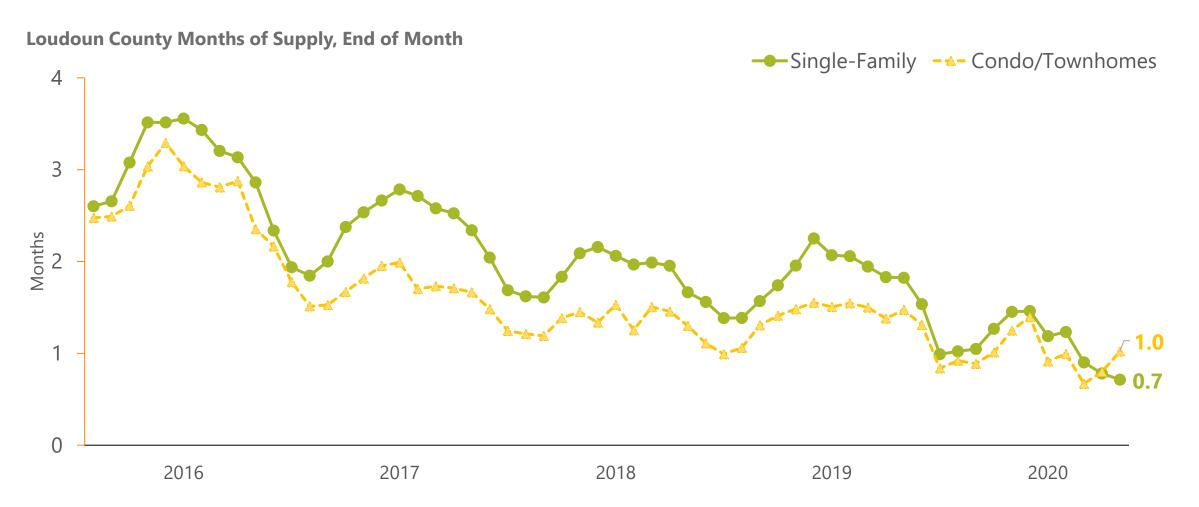


Loudoun County Y-o-Y Change in Monthly Active Listings

Source: Virginia REALTORS®



#### Loudoun County Months of Supply

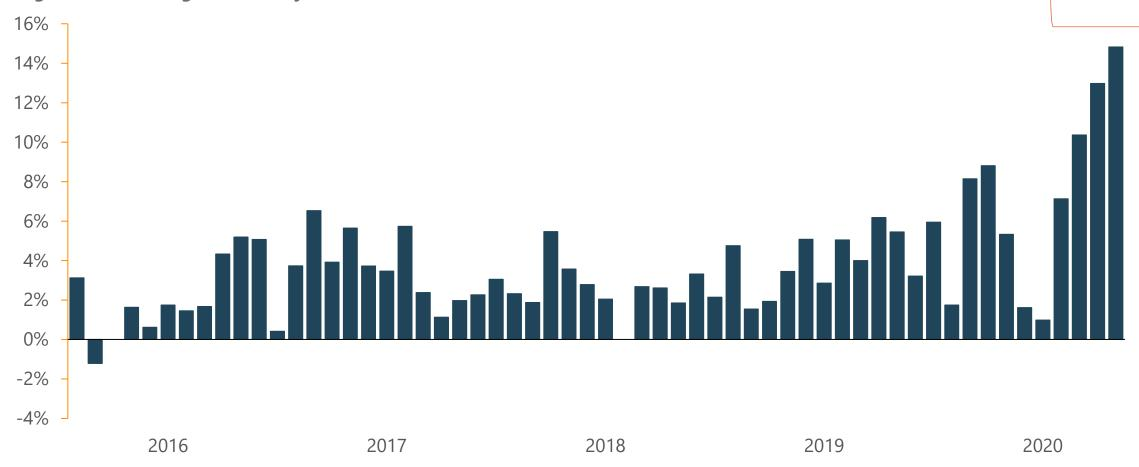




3 months double-digit price growth

#### Virginia Median Home Prices October 2020: \$333,000, up 14.8% from a year ago

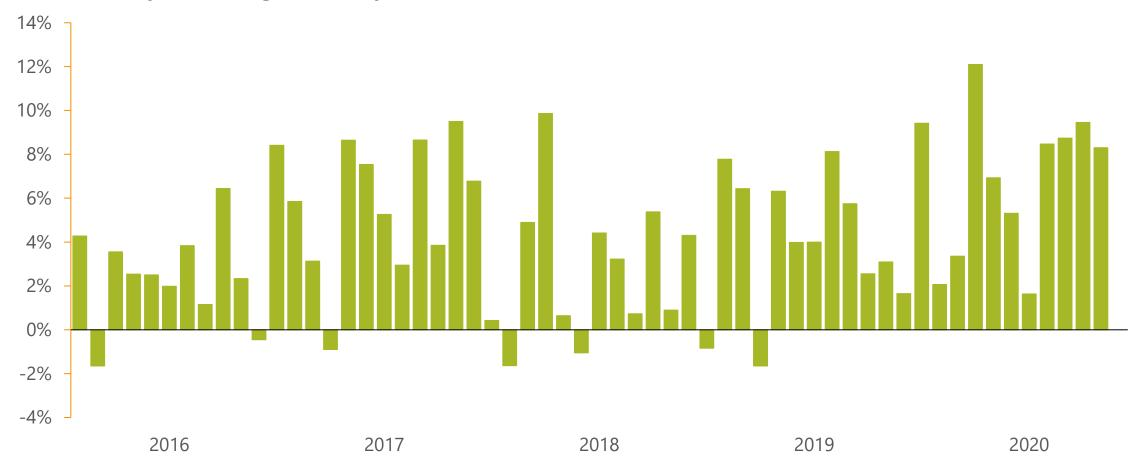
Virginia Y-o-Y Change in Monthly Median Home Price





#### Loudoun County Median Home Prices October 2020: \$541,500, up 8.3% from a year ago

Loudoun County Y-o-Y Change in Monthly Median Home Price






#### Loudoun County Home Prices



Single-Family Homes 2020 YTD Median Sales Price: \$598,000 2020 YTD Price Growth: +8.6%



**Condos/Townhomes** 2020 YTD Median Sales Price: \$360,000 2020 YTD Price Growth: +7.4%



### Low Mortgage Rates Fuel Demand

#### **30-Year Fixed Rate Mortgage Rate**



Source: Freddie Mac

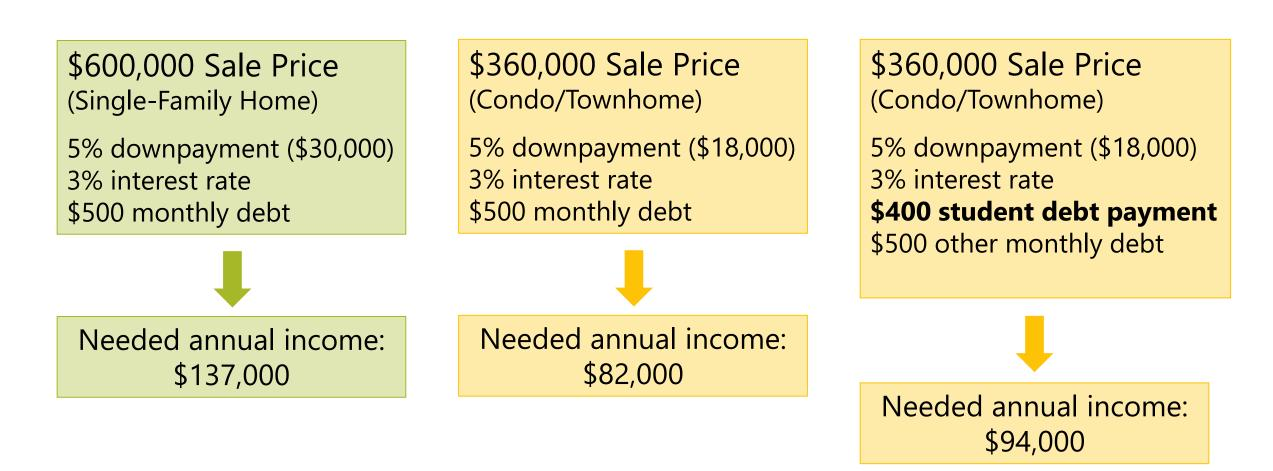


#### Low Mortgage Rates $\rightarrow$ Lower Monthly Payments

	<u>Dec 2019</u>	<u>Dec 2020</u>	<u>Difference</u>
Median price (\$)	519,700	600,000	+80,300
Interest rate	3.68%	2.71%	~-100 bps
Loan term (years)	30	30	-
5% downpayment (\$)	25,985	30,000	+4,015
1.5% buyer closing costs (\$)	7,796	9,000	+1,205
Loan amount (\$)	493,715	570,000	+76,285
Monthly Payment (\$)	2,267	2,315	+48

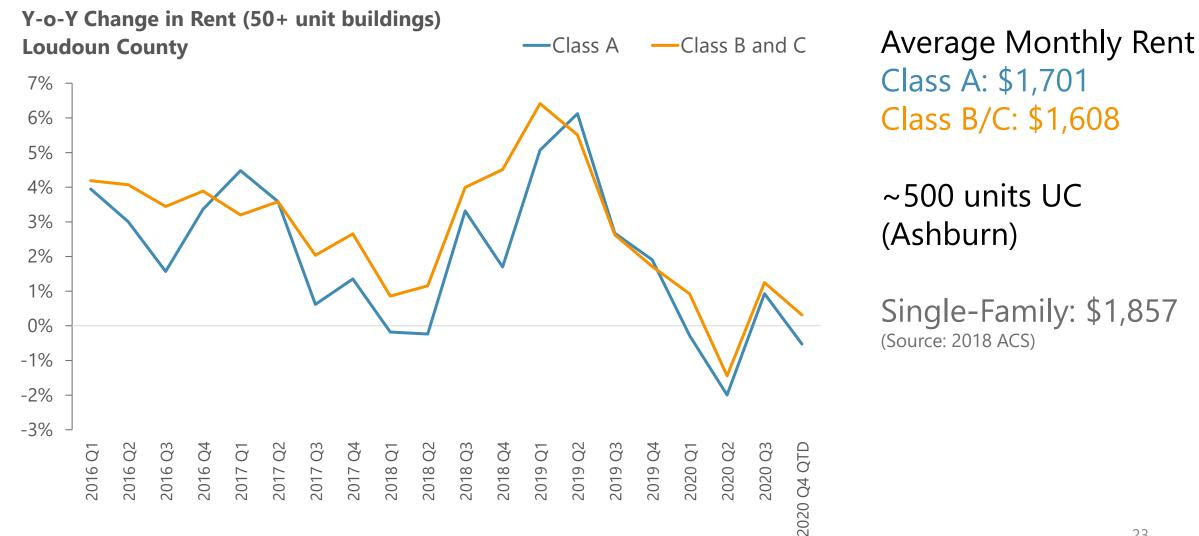


#### Income Needed to Buy a Home in Loudoun County



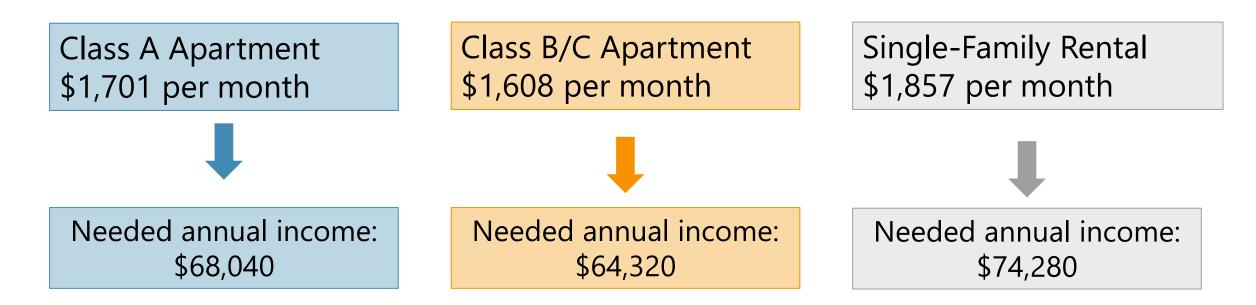


#### **Rental Market**





# Income Needed to Affordably Rent a Home in Loudoun County



## Outlook



## What's ahead for 2020 and 2021?

#### Economy

Slower economic recovery in Q4

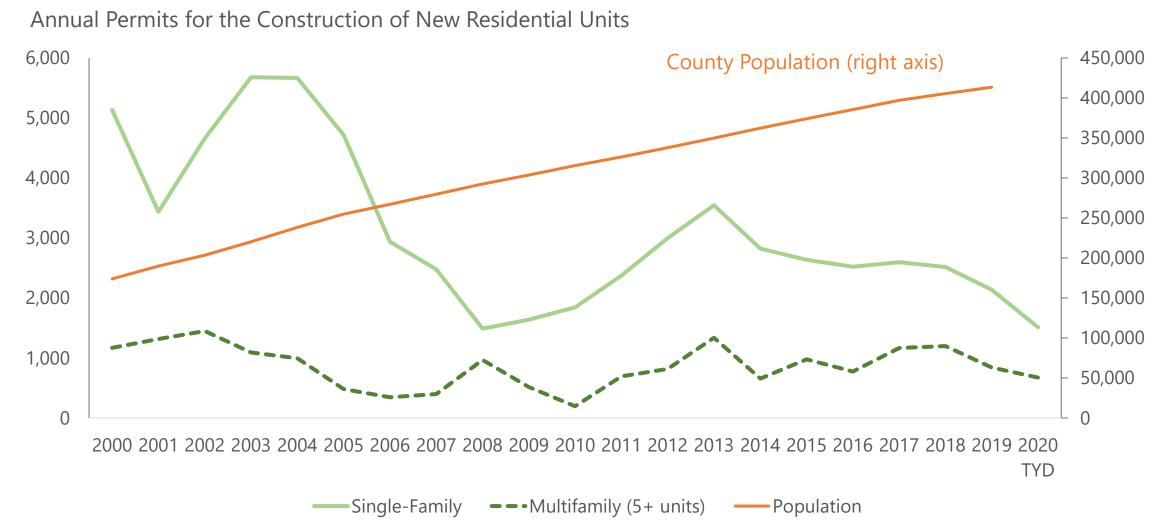
- Economic uncertainties remain
  - Federal stimulus?
  - Renewed job losses
  - Resurgence in COVID cases
- Low mortgage rates into 2021

### **Housing Market**

- Strong demand for housing, generally, and homeownership, in particular
- Housing affordability and low inventory will remain challenges



#### New Residential Construction in Loudoun County





## What's ahead for 2020 and 2021?

#### Economy

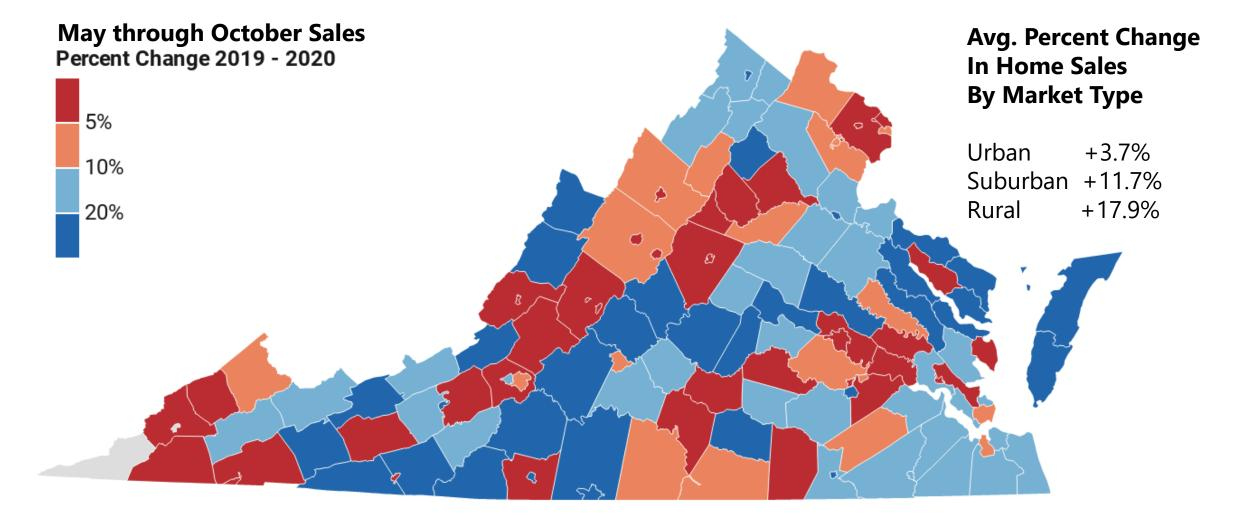
Slower economic recovery in Q4

- Economic uncertainties remain
  - Federal stimulus?
  - Renewed job losses
  - Resurgence in COVID cases
- Low mortgage rates into 2021

### **Housing Market**

- Strong demand for housing, generally, and homeownership, in particular
- Housing affordability and low inventory will remain challenges
- More demand for smaller markets and single-family homes

2020 Home Sales Have Been Up in Most Parts of the State Stronger sales activity in suburban and rural markets

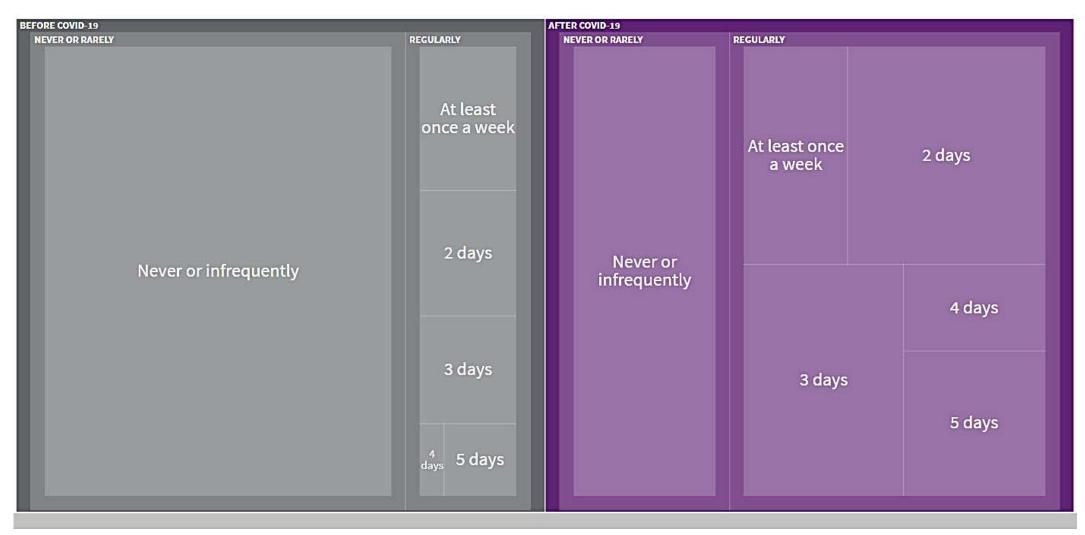


Source: Virginia REALTORS® • Created with Datawrapper

Virginia REALTORS\*



#### Work from Home Trend? Only 10% want to work full-time from home post-COVID



Source: JLL



### Virginia's Economic & Housing Market Outlook

		Forecast		Year-to-Year Change	
Economic Indicators	2019	2020	2021	2019 - 2020	2020 - 2021
Total Jobs (in thousands)	4,058.5	3,879.2	3,964.5	-4.4%	2.2%
Unemployment Rate	2.8	6.0	5.0	3.2рр	-1.0pp
Housing Market Indicators					
Existing Home Sales	126,305	132,370	135,018	4.8%	2.0%
Median Home Price (\$)	295,000	318,900	349,196	8.1%	9.5%
New Housing Permits	32,418	34,224	37,270	5.6%	8.9%
30-Year Mortgage Rates (Dec avg)	3.72	2.90	3.20	-0.82pp	0.30pp

Sources: Virginia Realtors<sup>®</sup>, U.S. Bureau of Labor Statistics, U.S. Census Bureau, Freddie Mac pp = percentage points



# Questions or Need More Info? lsturtevant@virginiarealtors.org @Lisa\_Sturtevant virginiarealtors.org/research-statistics